ISSN 2395-1621



Experimental Investigation Of Performance And Emission Characteristics Of Ci Engine Using Graphene Nanoparticles As An Additive In Biodiesel

^{#1}Vishwajit A. Bhagwat, ^{#2}Vivekanad Navadagi, ^{#3}Abhijit Dandavate

¹²³Heat Power Engineering, Savitribai Phule Pune University

ABSTRACT

An experimental investigation were carried out to determine performance and emission characteristics of diesel engine using diesel, honge oil methyl ester [HOME] and nanoparticles blended biodiesel fuels. The base line data was generated using neat

The biodiesel was prepared from Honge Oil by transesrerification process. The graphene nanoparticles were blended with the biodiesel fuel in the mass fraction of 25 ppm and 50 ppm with the aid of a mechanical homogenizer and ultrasonicator. For ensuring proper swirling of air and fuel in combustion chamber for efficient combustion, modifications were made for piston by providing four equidistance tangential grooves(for each piston 5mm, 6mm, 7mm widths and with common depth of 2mm respectively) on the hemispherical piston crown. The results were compared for the different alternatives. Experimental set-up consists of a single-cylinder diesel engine coupled with an eddy current dynamometer for loading, five gas analyser for exhaust gas analysis, Hartridge smoke meter. The engine performance and the emission parameters like carbon monoxide, unburned hydrocarbons and oxides of nitrogen were analysed. During analysis it was observed that the HOME+GRAPHENE 50PPM gives higher brake thermal efficiency than that of HOME+GRAPHENE 25PPM as a fuel. Further HOME+GRAPHENE 50PPM biodiesel and piston modification with slot of 6mm width and 2mm depth was found with proper swirling of air and fuel and efficient combustion.

Keywords— Graphene nanoparticles, Diesel engine, HOME(Honge Oil Methyl Ester), Biodiesel, graphene nanoparticle-biodiesel blends, Ultrasonicator, and Emission.

INTRODUCTION I.

The diesel engines have their special advantages like durability, reliability and fuel economy then gasoline engines. Diesel engines cause higher emission of particulate matter (PM), carbon monoxide (CO), Hydrocarbon and nitric oxides causing various global hazards such as climatic change, ozone layer depletion, green house effect, global warming, smog, acid rain water bodies and reduce in air quality. Due to the increased hazardous effects of emission from engine, to reduce these effects many researchers have contributed their work by different ways like engine

modification, fuel alteration ex-haust gas treatment [1]. In this way engines are operated with biodiesels without modification of previous engines. The performance characteristics of engine with biodiesels are little less compared to the base fuel diesel. Many researchers are experimentally investigated by adding additives like metal and metal oxides nanoparticles, liquids (methanol, ethanol) to the biodiesels. Recent understanding and advance in materials science have led to exciting potentials in the development of propulsion fuels. These include Nano particles, nanotubes, graphene and reactive Nano composite

ARTICLE INFO

Article History

:18th Received November 2015

Received in revised form:

19th November 2015

Accepted: 21st November,

Published online:

22nd November 2015

¹ vishwajit333@gmail.com ² v.navadagi@gmail.com

³ abhidandavate@gmail.com

powders. In this view the nanoparticles are added to base fuel due to their most remarkable properties like thermal properties, mechanical properties, Specific Surface Area [m²/g], magnetic, electric properties, optical properties, reactivity, high surface to volume ratios and energy densities [1]. Graphene has attracted much attention from researchers due to its interesting mechanical. electrochemical and electronic properties. Graphene, a single atomic layer of sp²-bonded carbon atoms tightly packed in a two dimensional (2D) honeycomb lattice, has evoked great interest throughout the scientific community since its discovery [1-4]. As a novel nanomaterial, graphene possesses unique electronic, optical, thermal, and mechanical properties. Yetter et al., [2] have critically reviewed the reports on metal nano particles combustion and revealed that the nano size metallic powders possess high specific surface area and potential to store energy, which leads to high reactivity. A single atomic layer of graphene is the thinnest sp² allotrope of carbon. It, therefore, has various unique electrical and optical properties of interest to scientists and technologist [3]. Sabourin et al., [4] have compared the combustion of the monopropellant nitro methane with that of nitro methane containing colloidal particles of functionalized graphene sheets. Catalytic activity of FGS is expected to occur on both sides of the graphene sheets. The fuel colloids studied, particularly ones containing FGSs, enhance the reaction rates through several mechanisms including enhanced heat transfer (radiation and conduction) and chemical reactivity (catalysis and carbon oxidation). The ignition temperatures were lowered and burning rates increased for the colloidal suspensions compared to those of the liquid monopropellant alone, with the graphene sheet suspension having significantly greater burning rates (i.e., greater than 175%). Graphene is an exciting material. It has a large theoretical specific surface area, high intrinsic mobility, high Young's modulus and thermal conductivity and its optical transmittance (97.7%) and good electrical conductivity [5, 6]. Sadhik Basha et.al. [7, 8] have used alumina and carbon nanotubes nanoparticles as additives to the biodiesels. They concluded that the nano-particles can function as a catalyst and an energy carrier, as well. In addition, due to the small scale of nanoparticles, the stability of the fuel suspensions should be markedly improved. Arul et al., [9] investigated diesel engine using cerium oxide nanoparticles. The cerium oxide acts as an oxygen donating catalyst and provides oxygen for the oxidation of CO or absorbs oxygen for the reduction of NOx.

II. HOME – GRAPHENE BLENDS PREPARATION

To prepare HOME-graphene blends, graphene nano particles are initially weighted using electronic balance. Nanoparticles are weighed separately for quantities 25mg and 50mg accurately. The nanoparticles blended honge biodiesel fuel is prepared by mixing the honge biodiesel and graphene nanoparticles with the aid of an ultrasonicator (Fig. 1).

The ultrasonicator technique is the best suited method to disperse the graphene nanoparticles in a fluid, as it facilitates possible agglomerate nanoparticles back to nanometre range. The nanoparticles are weighed to a predefined mass fraction say 25ppm and dispersed in the

honge biodiesel fuel. This blend prepared is called HOME25GRAPHENE. The same procedure is carried out for the mass fraction of 50ppm to prepare the graphene nanoparticles blended honge biodiesel fuel (HOME50GRAPHENE).



Figure 1: Ultrasonicator

The samples of grapheme nanoparticles blended honge biodiesel fuels are kept in bottles under static conditions for analysing the stability characters. After the preparation of nanoparticle biodiesel blends properties like flash point, kinematic viscosity and calorific value of prepared blend were determined and are tabulated as shown in Table 1. Table 2 shows the properties of nanoparticles used.

Table 1: Properties nanoparticle-biodiesel blends.

Type of fuel	Flash	Kinematic	Net calorific	Density
	point,	Viscosity, cSt	value, MJ/kg	@15 °C
	C	@ 40 °C	·	
Diesel	56	3	43	840
HOME	170	5.6	36.016	880
HOME 25	160	5.8	35.00	895
GRAPHENE				
HOME 50	158	5.8	35.50	900
GRAPHENE				

Table 2: Properties of nanoparticles used for present study

Sl. No	Parameters	Graphene Nanoparticles
1	Manufacturer	Karnataka University Dharwad
2	Bulk/ true density – g/cc	
3	Average particle size (APS) – nm	22.5-26
4	Surface area (SSA) m ² /g	492
5	Purity - %	99.7
5	Thermal conductivity –W/mK	3000

III. EXPERIMENTAL SETUP

For the experiments conducted injection timing, injection opening pressure and compression ratio were kept at 23° bTDC, 205 bar and 17.5 for diesel operation and 19⁰ bTDC, 230 bar and 17.5 for HOME –graphene nanoparticle blends. Table 3 below shows the specifications of engine.

Table 3: Specifications of Engine test rig

Sl	Diesel engine			
No	Parameters	Specification		
1	Type of engine	Kirloskar Single cylinder four stroke direct injection diesel engine		
2	Nozzle opening pressure	200 to 205 bar		
3	Rated power	5.2 KW (7 HP) @1500 RPM		
4	Cylinder diameter (Bore)	87.5 mm		
5	Stroke length	110 mm		
6	Compression ratio	17.5 : 1		

A. Transesterification setup:

Transesterification was carried out in a system which is shown in the figure 2. Three necked flat bottomed glass flask of 2liter capacity was used for transesterification reaction. A double coiled reflux condenser was fitted to a neck of the glass flask for condensing methanol vapors during the reaction. Water was circulated through coils of the condenser. A plate heater with a magnetic stirrer was used for uniform heating of the contents of the flask.

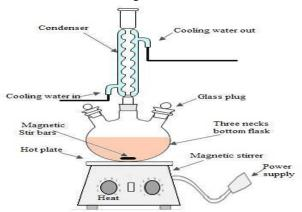
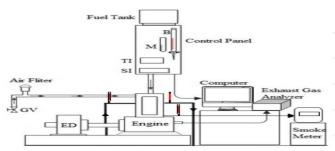


Figure 2: Transesterification setup

Honge oil, methanol and NaOH were transferred through the third neck of the flask.

In the transesterification process triglycerides of Honge oil react with methyl alcohol in the presence of a catalyst (NaOH) to produce fatty acid ester and glycerol. In this process 1000 gm of Honge oil, 200 gm methanol and 8 gm sodium hydroxide were taken in a round bottom flask. Items required for transesterification process are Honge, Methanol, Sodium hydroxide containers. All the contents were heated up to 65°C to70°C and stirred by the magnetic stirrer vigorously for one hour when the ester formation begins. The mixture was transferred to a separating funnel





ED- Eddy Current Dynamometer, M-Manometer, TI-Temperature Indicator (C), SI-Speed Indicator (rpm), B- Burette, GV-Gate valve

Figure 3: Experimental test rig

The upper layer in the separating funnel forms the ester and the lower layer being glycerol was removed from the mixture. The separated ester was mixed with 250 gm of hot

water and allowed to settle under gravity for 24 hours. Water washing removes the fatty acids and catalyst dissolved in the lower layer and was separated. Fatty acids and dissolved catalyst were removed by using a separator funnel

Table 3 Specification of CI Engine

Sl No	Diesel engine			
	Parameters	Specification		
1	Type of engine	Kirloskar Single cylinder four stroke direct injection diesel engine		
2	Nozzle opening pressure	200 to 205 bar		
3	Rated power	5.2 KW (7 HP) @1500 RPM		
4	Cylinder diameter (Bore)	87.5 mm		
5	Stroke length	110 mm		
6	Compression ratio	17.5 : 1		

IV. RESULTS AND DISCUSION

- A. Effect Of Diesel, Home +25ppm And Home+ 50 Ppm Nanoparticles
- 1) Variation of brake thermal efficiency

Figure 4 shows variation of brake thermal efficiency for Diesel, HOME and HOME+GRAPHENE blended fuels. The HOME results in inferior performance due to its higher viscosity and lower volatility and lower calorific value. brake thermal However the efficiency of HOME+GRAPHENE blended fuels is improved compared to neat HOME operation. This could probably be attributed the better combustion characteristics HOME+GRAPHENE. In general, the Nano size particles possess high surface area and reactive surfaces that contribute to higher chemical reactivity to act as a potential catalyst. In this perspective, the catalytic activity of HOME+GRAPHENE could have improved due to the existence of high surface area and active surfaces. Moreover, in case of HOME+50GRAPHENE fuel, the catalytic activity may enhance due to the high dosage of compared to that of and HOME+25GRAPHENE. Due to this effect, the thermal brake efficiency is higher for **HOME+50GRAPHENE** compared to of HOME+25GRAPHENE. The maximum brake thermal efficiency for HOME+50GRAPHENE is 24.8 percent, compared to 22% for HOME and 25.8 for neat diesel, at the 80% load respectively.

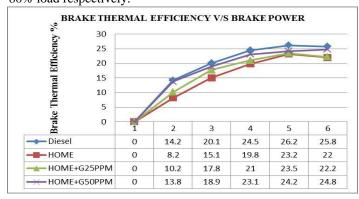


Figure 4: Variation of Brake Thermal Efficiency with Brake power

2) Variation of HC emission

Figure 5 shows variations of unburnt HC emission for HOME and HOME- GRAPHENE nanoparticle blended fuels. The HC emission for HOME operation was higher compared to diesel due to its lower brake thermal efficiency resulting from incomplete combustion. However HC emissions were marginally lower for the HOME-GRAPHENE blended fuels compared to HOME alone operation. This could be due to increased catalytic activity and improved combustion characteristics of GRAPHENE improved combustion. which lead to HOME+50 performance **GRAPHENE** showed better comparatively lower HC as compared to HOME+25 GRAPHENE due to the increased dosing level of GRAPHENE nanoparticles that provided higher surface area resulting in improved combustion characteristics.

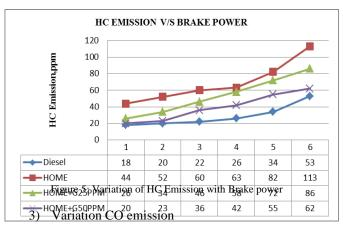


Figure 6 shows variation CO emissions for diesel, HOME and HOME- GRAPHENE blended fuel. The CO emission for HOME operation was higher compared to diesel due to its lower thermal efficiency resulting in incomplete combustion. However CO emissions were marginally lower for the HOME- GRAPHENE blended fuels than HOME. The higher catalytic activity and improved combustion characteristics of GRAPHENE NPs and leading to improved combustion could be the reason for this performance.

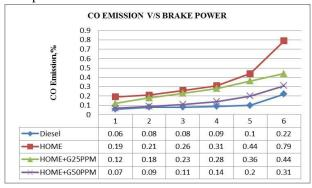


Figure 6: Variation of CO Emission with Brake power

HOME+50 GRAPHENE showed the better results as compared to HOME+25 GRAPHENE fuel due to the increased dosing level of GRAPHENE nanoparticles that facilitates complete combustion of fuel inside the engine.

4) Variation of NOx emission

Figure 7 shows variation of NOx emission for diesel, HOME and HOME+GRAPHENE blended fuels. HOME

shows lower NOx emissions compared to diesel operation. Heat release rates of HOME were lower during premixed combustion phase, with lower peak temperatures prevailing inside the combustion chamber. Nitrogen oxides formation strongly depends on the peak temperature, which explains the observed phenomenon. Furthermore, HOME+GRAPHENE nano particles blended fuels produced lower NOx emission compared to that of HOME. This could also be due to higher premixed combustion observed with HOME+GRAPHENE nanoparticles blends. The HOME+50 GRAPHENE shows lower NOx compared to the HOME+25 GRAPHENE.

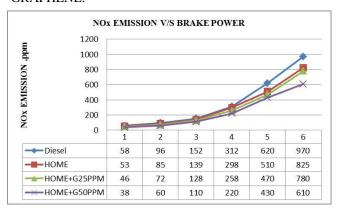


Figure 7: Variation of NOx Emission with Brake power

5) Variation of smoke opacity

Figure 8 variation of smoke opacity for Diesel, HOME and HOME+GRAPHENE blended fuels. The HOME results in little higher smoke opacity compared to diesel due to its heavier molecular structure and lower volatility. However reduced smoke opacity is observed in the case of HOME+GRAPHENE blended fuels. This could be attributed to shorter ignition delay characteristics of HOME+GRAPHENE blended fuels.

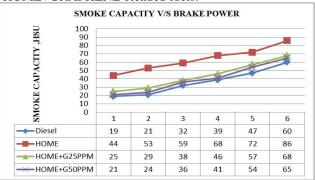


Figure 8: Variation of smoke capacity with Brake power

Moreover, in case of HOME+50 GRAPHENE fuel, the molecular structure and volatility may have enhanced due to the high dosage of compared to that of HOME+25 GRAPHENE. Due to this effect, smoke opacity is lower for HOME+50 GRAPHENE compared to that of HOME+25 GRAPHENE.

B. Effect of swirl on CI engine

1) Variation of brake thermal efficiency

Figure 9 shows variation of brake thermal efficiency for different slot widths provided on the piston surface using HOME+50 GRAPHENE blended fuels. The HOME+50 GRAPHENE with plain piston surface slot resulted in inferior performance. However brake thermal efficiency of the HOME+50 GRAPHENE blended fuels with swirl

assisted by slots improved compared to neat HOME+ 50 GRAPHENE operations. This could probably be attributed to the better mixing of fuel and air in the combustion chamber cylinder. The HOME+50 GRAPHENE + 6 mm slot showed improved performance as compared to the other two slots of 5mm and 7mm due to the better mixing effect induced by swirl and improved combustion of fuel.

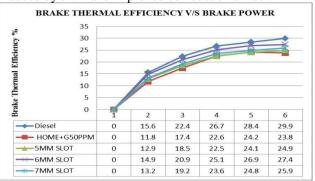


Figure 9: Variation of Brake Thermal Efficiency with Brake power

2) Variation of HC emission

Figure 10 shows the behaviour unburnt HC emission for different slot widths provided on the piston surface using HOME+50 GRAPHENE blended. The HC emission for HOME+50 GRAPHENE operations in all modes is higher compared to diesel due to its lower thermal efficiency. However HC emissions are marginally lower for the HOME+50 GRAPHENE +SLOTS blended fuels than HOME. This could be due to increased catalytic activity and improved combustion characteristics of GRAPHENE NPs and better mixing of air-fuel in combustion chamber, which lead to improved combustion. TheHOME+50 GRAPHENE + 6 mm slot showed lower UBHC emission as compared to the other two slots of 5 mm and 7 mm.

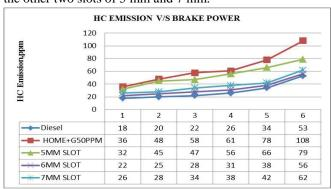
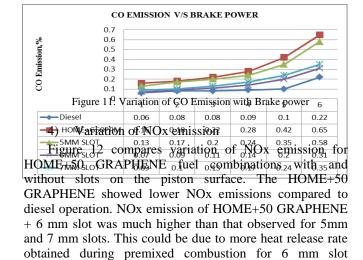


Figure 10: Variation of HC Emission with Brake power

3) Variation CO emission

Figure 11 shows the variations CO emission for HOME+50 GRAPHENE fuel combinations with and without slots on the piston. The CO emission for HOME+50 GRAPHENE operations is higher compared to HOME+50 GRAPHENE +SLOTS due to its lower thermal efficiency with incomplete combustion. However CO emissions are marginally lower for the HOME+50 GRAPHENE +SLOTS blended fuels than HOME+50 GRAPHENE. The higher catalytic activity and improved combustion characteristics of silver NPs combined with swirl induction probably lead to improved mixing of fuel and hence in the resulting behavior. The CO emission of HOME+50 GRAPHENE + 6 mm slot was much lower than that of as compared to the other two slots of 5mm and 7 mm.



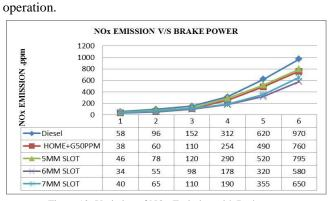


Figure 12: Variation of NOx Emission with Brake power

5) Variation of Smoke opacity

Figure 13 shows the variation of smoke for HOME+50 GRAPHENE fuel combinations with and without slots on the piston surface. The smoke opacity for HOME+50 GRAPHENE +SLOTS shows the lower compared to the HOME+50 GRAPHENE and HOME operation. This is due to its higher catalytic activity and improved combustion characteristics of GRAPHENE NPs combined with swirl induction probably lead to improved mixing of fuel and hence in the resulting behaviour.

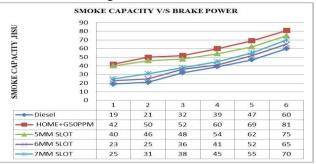


Figure 13: Variation of smoke capacity with Brake power

The smoke opacity emission of HOME+50 GRAPHENE + 6 mm slot was much lower than that of as compared to the other two slots of 5 mm and 7 mm.

V. CONCLUSIONS

From the exhaustive experimental investigation on single-cylinder, constant speed, direct-injection diesel engine fuelled with graphene nanoparticles - HOME fuels, with and without the effect of swirl. Based on the experimentation data, the following conclusions were drawn.

- 1. Use of HOME in diesel engine provides complete independence from petroleum fuel resources. HOME shows poor results in terms of reduced brake thermal efficiency, and increased emission of smoke, Hydrocarbons and carbon monoxides.
- 2. Addition of Graphene nanoparticles to HOME enhances the combustion characteristics and catalytic activity of the fuel, and thereby reduces the emissions and ignition delay during combustion process.
- 3. HOME+50GRAPHENE blended fuel shows better results as compared to the HOME+25 GRAPHENE and Diesel blended fuel in terms of increased Brake thermal efficiency and reduced emission of smoke, Hydrocarbons, carbon monoxide.
- 4. HOME+50GRAPHENE blended fuel with 6mm slot on piston crown shows better results as compared to the HOME+50GRAPHENE with 5mm slot and HOME+50 GRAPHENE with 7mm in terms of increased Brake thermal efficiency and reduced emission of smoke, Hydrocarbons, carbon monoxide.
- 5. A nitric oxide emission of HOME+50 GRAPHENE was lower compared to HOME+25 GRAPHENE, HOME and Diesel fuel.
- Nitric oxide emissions of HOME+50GRAPHENE with 6
 mm slot on piston crown was lower compared to HOME+50 GRAPHENE+5mm and HOME+50 GRAPHENE+7mm.
- 7. Effect of swirl with tangential slots provision on the piston surface showed better results and reduced emissions. 6 mm slot was found to be optimum.

ACKNOWLEDGMENT

This report is the result of a collaborative effort of with the members of staff, Department of Mechanical Engineering, Dhole Patil College of Engineering. Firstly, I would like to express my indebtedness and deep sense of gratitude to my Guide Prof. Abhijit Dandavate, Mechanical Department, for his special concern, in valuable guidance and suggestions in the development of this project. I am grateful to PG.Coordinator Prof C. Shriramshastri and Prof. Vivekanand Navadagi, Mechanical Department, for his stimulating guidance, and constructive suggestions in the execution of the project work and for timely advice and suggestion. Finally, my special thanks to all the persons who have helped me in carrying out this project work.

REFERENCES

- [1] Banapurmath N.R, P.G. Tewari, R.S. Hosmath. Performance and emission characteristics of a DI compression ignition engine operated on Honge, Jatropha
- and sesame oil methyl esters. Elsevier, Renewable Energy 33 (2008): pp 1982–1988 [2] Murugesan.A, C. Umarani, R. Subramanian, N.
- [2] Murugesan.A, C. Umarani, R. Subramanian, N. Nedunchezhian. Bio-diesel as an alternative fuel for diesel engines. Elsevier, Renewable and Sustainable Energy (2009); pp 653–662

- [3] Saravanan N, G. Nagarajan, Sukumar Puhan. Experimental investigation on a DI diesel engine fuelled with Madhuca Indica ester and diesel blend. Elsevier biomass and bio energy 34 (2010):pp8 38 – 843
- [4] Shivakumar, Srinivas Pai.P, Shrinivasa Rao.B.R. and Samaga.B.S. Performance and emission characteristics of a 4 stroke C.I engine operated on honge methyl ester using artificial neural network. ARPN Journal of Engineering and Applied Sciences 2010, VOL. 5, NO. 6, ISSN 1819-6608.
- [5] Nagarhalli.M.V, Nandedkar.V.M. Performance of diesel engine using blends of esters of jatropha and karanja- a novel approach. International Journal of Advanced Engineering Technology, Vol.3, Issue 3July-Sept, 2012/51-54E-ISSN 0976-3945.
- [6] Venkata Ramesh Mamilla, M.V.Mallikarjun and G.Lakshmi Narayana Rao. Experimental Investigation of Direct Injection Compression Ignition Engine Fueled With Blends of Karanja Methyl Esters and Diesel. Elixir Thermal Engg. 48 (2012) 9400-9404.
- [7] Himanshu Tyagi, Patrick E. Phelan, Ravi Prasher, Robert Peck, Taewoo Lee, Jose R. Pacheco, and Paul Arentzen. Increased Hot-Plate Ignition Probability for Nanoparticle-Laden Diesel Fuel. January 29, 2008.
- [8] Arul MozhiSelvan.V, R. B. Anand and M. Udayakumar. Effects of cerium oxide nanoparticle addition in diesel and diesel-biodiesel-ethanol blends on the performance and emission characteristics of a C.I engine, ARPN Journal of Engineering and Applied Sciences SEPTEMBER 2009, Vol. 4, No. 7.
- [9] Yanwu Zhu, Shanthi Murali, Weiwei Cai, Xuesong Li, Ji Won Suk, Jeffrey R. Potts and Rodney S. Ruoff. Graphene and Graphene Oxide: Synthesis, Properties, and Applications, 2010 WILEY-VCH Verlag GmbH & Co. KGaA, Weinheim.
- [10] Sadhik Basha. J and R.B. Anand. Effects of Alumina Nanoparticles Blended Jatropha Biodiesel Fuel on Working Characteristics of a Diesel Engine. International Journal of Industrial Engineering and Technology 2010; Volume 2, Number 1: pp. 53—62.
- [11] Ehsan-o-llah Ettefaghi, Hojjat Ahmadi, Alimorad Rashidi, Seyed Saeid Mohtasebi and Mahshad Alaei. Experimental evaluation of engine oil properties containing copper oxide nanoparticles as a nano additive. International Journal of Industrial Chemistry 2013, 4:28
- [12] Arturo de Risi, Teresa Donateo and DomenicoLaforgia. Optimization of the Combustion Chamber of Direct Injection Diesel Engines. SAE 2003-01-1064.
- [13] Mohdshahrulazmi bin mohd akhir. Study of compressed natural gas (CNG) engine using intake valve swirl. University Malaysia Pahang, November 2008
- [14] Mior Azman M. Said, Mutarazmin A. Mubin, Shaharin A. Sulaiman and Rahmat I. Shazi. Experimental investigation of an air enhancement device on the performance of a spark ignition engine. Journal The Institution of Engineers, Malaysia (Vol. 72, No.3, September 2009).
- [15] Prasad.S.L.V and V. Pandurangadu. Reduction of emissions by intensifying air swirls in a single cylinder DI diesel engine with modified inlet manifold. International Journal of Applied Engineering and Technology 2011; Vol. 1 (1):pp.18-23.

- [16] Prathibha Bharathi.V.V and Dr. Smt.G. Prasanthi. Experimental Investigation on the Effect of Air Swirl on Performance and Emissions Characteristics of a Diesel Engine Fuelled with Karanja Biodiesel. International Journal of Engineering Research and Development 2012; Volume 2, Issue 8:PP. 08-13.
- [17] Santhosh Kumar.G, Prof.K.Hema Chandra Reddy, Ch.Rajesh, G.Suresh Kumar. A Review on study of the effect of in cylinder air swirls on diesel engine performance and emission. International Journal of Recent advances in Mechanical Engineering 2012; Vol.1, No.2.
- [18] Chandrashekharapua Ramachandraiah Rajashekhar, Tumkur Krishnamurthy Chandrashekar, Chebbiyyan Umashankar, Rajagopal Harish Kumar. Studies on effects of combustion chamber geometry and injection pressure on biodiesel combustion. Transactions of the Canadian Society for Mechanical Engineering 2012; Vol.36, No. 4.
- [19] Subba Reddy. C.V, C. Eswara Reddy, K. Hemachandra Reddy. Effect of Tangential Grooves on Piston Crown Of D.I. Diesel Engine with Retarded Injection Timing. International Journal of Engineering Research and Development 2013; Volume 5, Issue 10:PP. 01-06.